Responses

Responses

Totals: 329

Responses

66.2% Very Satisfied

35.3% a week's worth of meals

Responses

73

117

141

239

86

Totals: 325

Responses

54

50

100

131

Totals: 335

Totals: 331

**Percent** 

22.1%

35.3%

42.6%

Responses

221

108

3

2

235

91

5

1

260

65

4

283

49

2

## Report for 2019 Satisfaction Survey

with the level of service they've provided as you order your food?

Value

Satisfied

Value

Satisfied

Unsatisfied

Value

Value

Value

Yes

No

Value

less than a year

between 1 and 2 years

between 2 to 5 years

8. What could we do to improve our service to you?

over five years

Show Responses ▶

Show Responses ▶

Value

Yes

No

a few days worth of meals

a week's worth of meals

a little over a week's worth of meals

Have you been asked these questions yet?

26.5% No

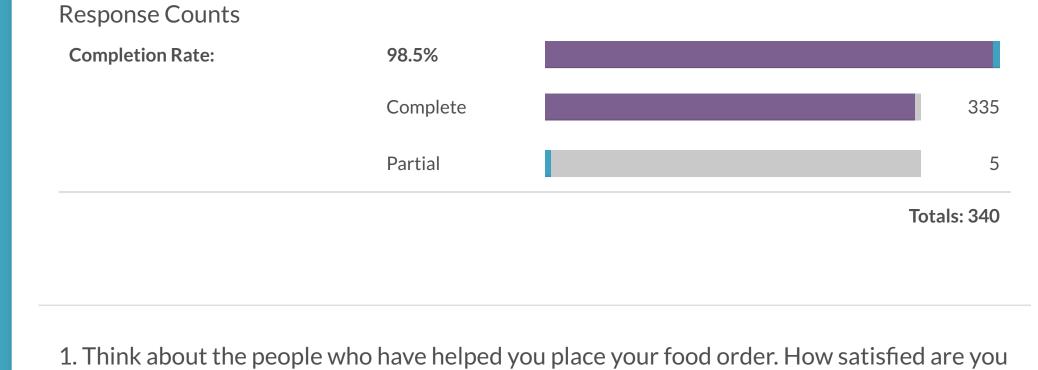
Very Satisfied

Very Satisfied

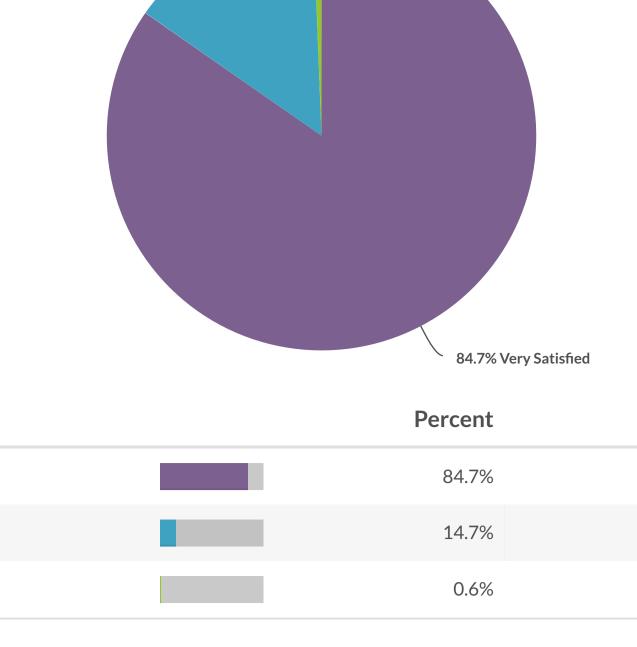
27.4% Satisfied

Unsatisfied

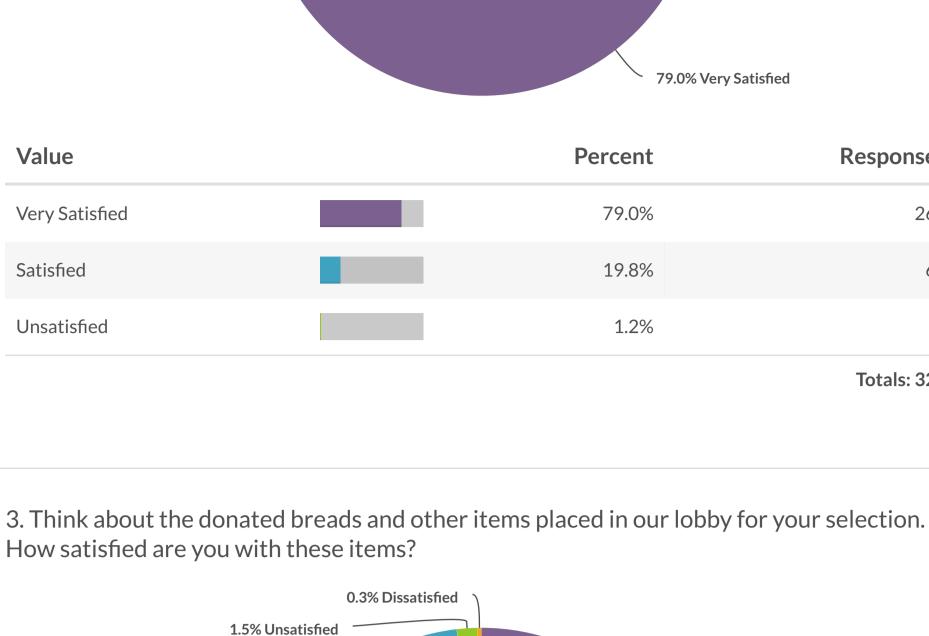
Very Satisfied



0.6% Unsatisfied 14.7% Satisfied



Totals: 334					
2. Think about the volunteers who help pack your fresh fruits and vegetables. How satisfie are you with the way they've served you as you pick up your food?					
1.2% Unsatisfied					
19.8% Satisfied					



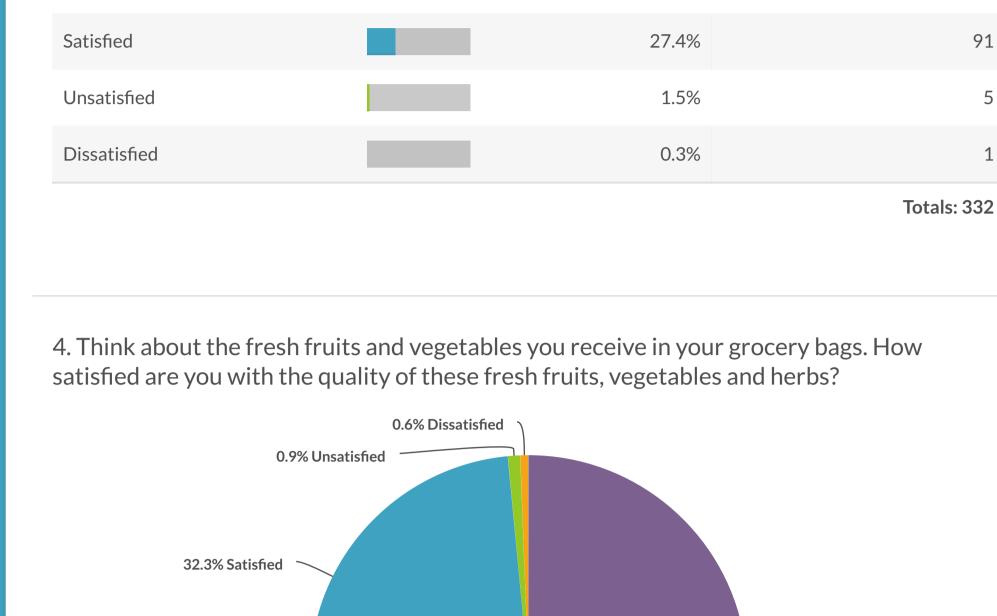
70.8% Very Satisfied

**Percent** 

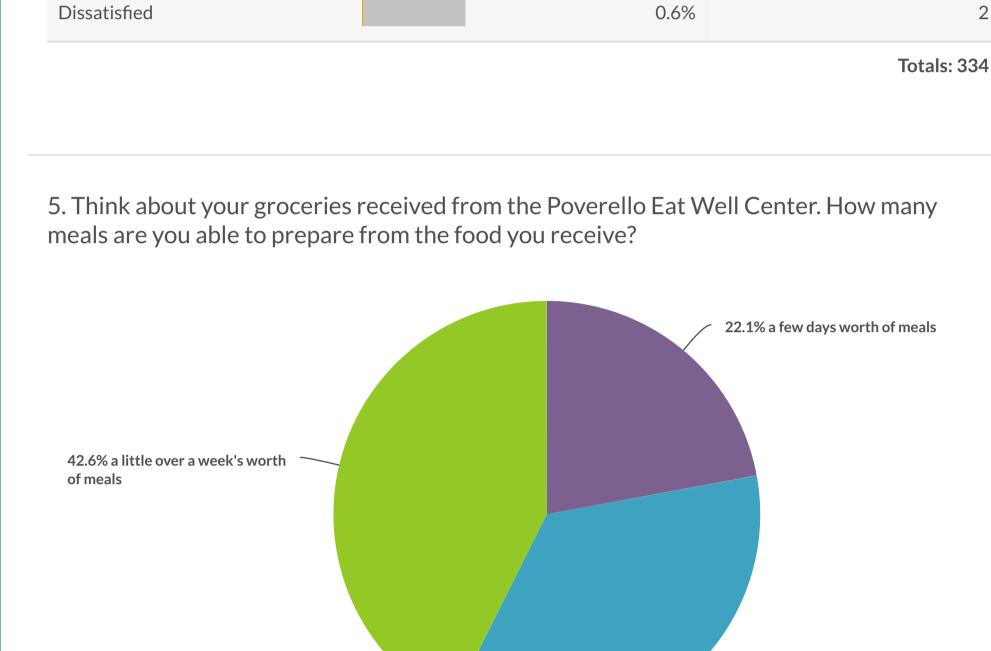
**Percent** 

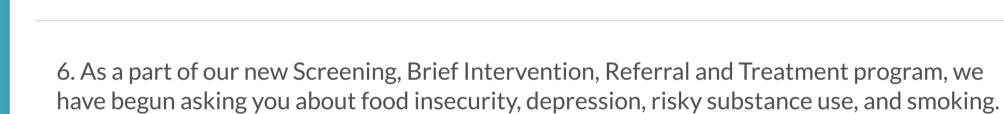
66.2%

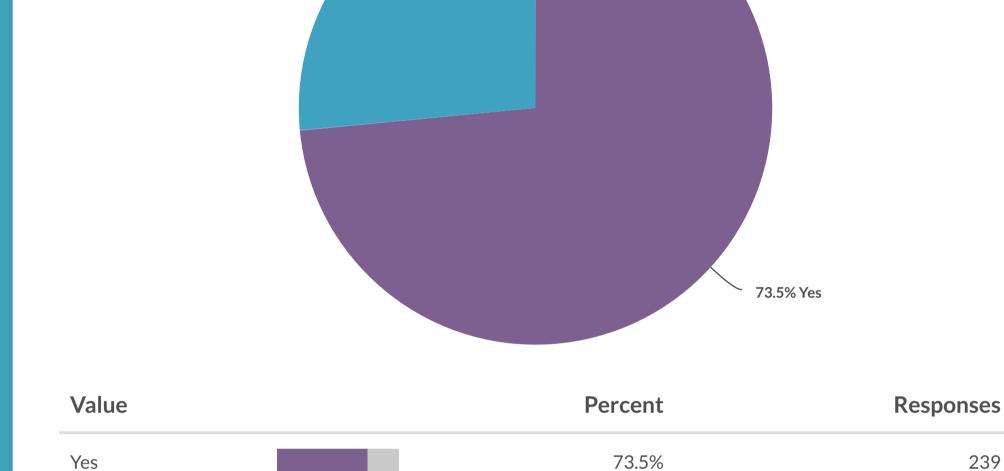
70.8%



Satisfied 32.3% Unsatisfied 0.9%







26.5%

16.1% less than a year

29.9% between 2 to 5 years

Percent

16.1%

14.9%

29.9%

39.1%

39.1% over five years	14.9% between	en 1 and 2 years

7. How long have you received service from the Poverello Eat Well Center?

	appointment satisfied clients time service and publix happy card foods services work food employees choosesystem selections
Show Responses ▶	

9. What have you enjoyed most about receiving service from the Poverello Eat Well Center?

services

client friendly people vegetables healthy give gift

Ce eat card

information massage

84.5% Yes

**Percent** 

84.5%

15.5%

Responses

Totals: 328

Responses

Totals: 325

244

81

257

59

14

Totals: 330

4.2%

This is a report for "2019 Satisfaction Survey" (Survey #5124970)

277

51

sweets

workers

nice helps

haircuts introduced ha

11. Did you know that we offer free consultation with a Registered Dietitian/Licensed

10. What do you know about our Live Well Center?

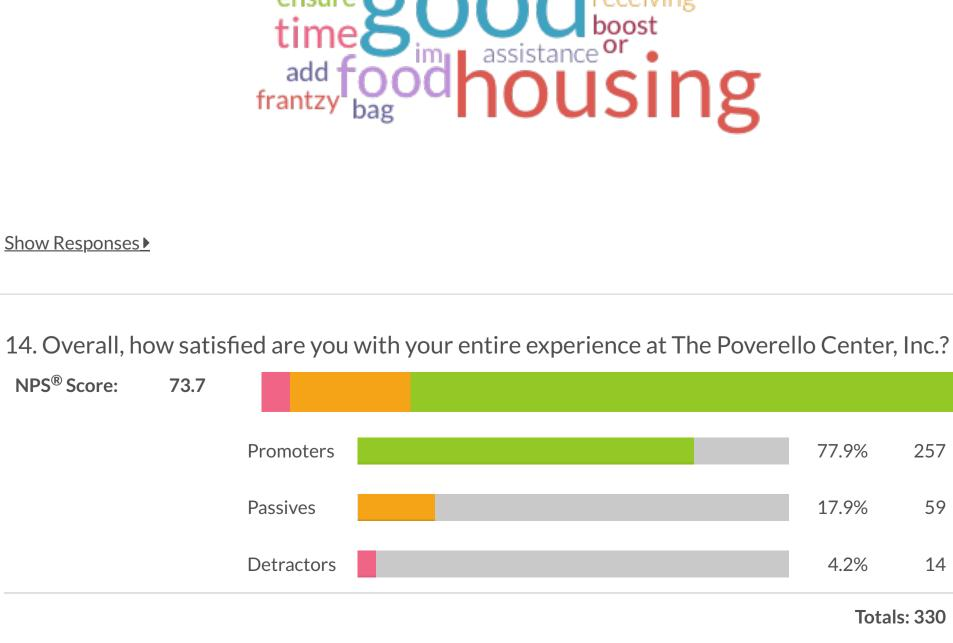
## Nutritionist? 15.5% No

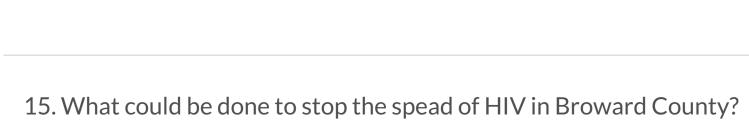
24.9% No

12. Did you know that we offer cooking classes each Wednesday afternoon?

				75.1% Yes
Value		F	Percent	
Yes			75.1%	
No			24.9%	
13. Please tell us wh	at services yo	u need but are no	t receiving.	

Value Yes





practiceprotect services

stop free testedabstinence